





Today's books:













Opening (Closing) Song: Happy Day

(tune: "Twinkle, Twinkle, Little Star")

It's a happy, happy day

We can sing and we can play

Wiggle fingers, wiggle toes

Touch your tummy and your nose

Raise your arms and shout hooray! (goodbye!)

On this happy, happy day



(tune: "Skip to My Lou")
I'm a caterpillar, wiggle with me
I'm a caterpillar, wiggle with me
I'm a caterpillar, wiggle with me
What'll I be my darlin'?



I'm a chrysalis, go to sleep with me
I'm a butterfly, come fly with me

Flutter, Flutter Butterfly

(tune: "Twinkle, Twinkle, Little Star")

Flutter, flutter, butterfly
Floating in the blue spring sky
Floating by for all to see
Floating by so merrily
Flutter, flutter, butterfly

Floating in the blue spring sky



Pretty Butterfly

(tune: "Up on the Housetop")

First comes a butterfly and lays an egg
Out comes the caterpillar with many legs
Oh, see the caterpillar spin and spin
A little chrysalis to sleep in

Oh, oh, oh, look and see
Oh, oh, oh, look and see
Out of the chrysalis, my, oh, my
Out comes a pretty butterfly



Action Rhymes and Fingerplays

My Friendly Caterpillar

My friendly caterpillar
(fingers crawl up arm)

Made its cocoon one day
(close hands)

It turned into a butterfly
(open hands with thumbs hooked)

And quickly flew away!

(flap hands)

Five Little Butterflies

One flew away and then there were four Four little butterflies sitting in a tree
One flew away and then there were three
Three little butterflies in the sky so blue
One flew away and then there were two
Two little butterflies sitting in the sun
One flew away and then there was one
One flew away and then there was one
One little butterfly, now all alone
She was so lonely, she flew home

Learning Continues at Home!



Vocabulary (knowing the words for things, concepts, feelings, and ideas)

Researchers have found that children with large vocabularies, who know lots of different words, find it easier to read when that time comes. As you sing, talk, read, write, and play with your children throughout the day, use lots of different words.

Continue the Fun...

Potato Stamp Art

Making potato stamps is a great way to give your child a new art experience. Cut a potato in half and draw a shape on the inside of each half of the potato. Cut around the shapes so that they are raised up 1/4 to 1/2 inch from the rest of the potato. Place some paint on a plate, and help your child dip the potato stamp into it and then onto a piece of paper. Help your child name each shape he/she uses.



Tired of listening to the same kids' songs over and over?

Check out our great CD collection! This week's recommendations include:




J CD ROB

Jungle Gym



J CD GRO

Growing Veggie
Soup



J CD GRE

Guitar Lullabies

What's Happening at Schlow?



Sunday, March 20 2pm-4pm

Create colorful caterpillars, sparkly flowers, clothespin dragonflies, and more with NSSLHA!

Please visit schlowlibrary.org/children/events for more upcoming programs.

