






# Today's books:













#### **Opening Song: Hands Go Up**

(tune: "Twinkle, Twinkle, Little Star")

Hands go up and hands go down
I can turn around and round.
I can jump upon two shoes
I can listen, so can you.
I can sit, I'll show you how
Storytime is starting now.



#### Are You Sleeping?

Are you sleeping, are you sleeping?
Brother John, Brother John?
Morning bells are ringing
Morning bells are ringing
Ding ding dong, ding ding dong







#### Twinkle, Twinkle, Little Star

Twinkle, twinkle, little star
How I wonder what you are
Up above the world so high
Like a diamond in the sky
Twinkle, twinkle, little star
How I wonder what you are



#### **Rock-a-bye Baby**

Rock-a-bye baby, in the treetop
When the wind blows, the cradle will rock
When the bough breaks, the cradle will fall
And down will come baby, cradle and all



## Action Rhymes and Fingerplays

#### **Fuzzy Blanket**

I have a fuzzy blanket

To snuggle in at night

I wrap it all around me





#### This is the Way We Brush Our Teeth

This is the way we brush our teeth, brush our teeth, brush our teeth, This is the way we brush our teeth so early in the morning!

- ... wash our face
- ... comb our hair
- ... put on our clothes



# Learning Continues at Home!



**Vocabulary** (knowing the words for things, concepts, feelings, and ideas)

Researchers have found that children with large vocabularies, who know lots of different words, find it easier to read when that time comes. As you sing, talk, read, write, and play with your children throughout the day, use lots of different words.

## Continue the Fun...

#### **Discovery Baskets** (Courtesy of nurturestore.co.uk)

To make a discovery basket for your baby or toddler, all you need is a container and some interesting things to go inside. No need to buy a special basket - use a laundry basket, picnic hamper, shopping bag, or cardboard box. Place themebased, child-safe items from your home inside the basket, and talk to your child about the names of each item and what they all have in common. Build baskets based on different colors, senses, textures, foods, etc. Each time you change what's inside, show your child how exciting it is to see the new things!



#### Tired of listening to the same kids' songs over and over?


Check out our great CD collection! This week's recommendations include:



J CD MIT


You are My

Sunshine



J CD TWO

Family Album



J CD HIM

My Best Friend is a

Salamander

### What's Happening at Schlow?





Enjoy picture books brought to life with live instruments! Wear your coziest pajamas for maximum enjoyment.



Please visit schlowlibrary.org/children/events for more upcoming programs.

