





Today's books:





Everybody Storytime













Opening Song: Hands Go Up

(tune: "Twinkle, Twinkle, Little Star")

Hands go up and hands go down
I can turn around and round.
I can jump upon two shoes
I can listen, so can you.
I can sit, I'll show you how
Storytime is starting now.



Snowkey Pokey

You put your right mitten in
You take your right mitten out
You put your right mitten in and you shake it all about
You do the snowkey pokey and you turn yourself around
That's what it's all about!

Left mitten / Right boot / Left boot / Hat / Snowself

Little Blue Sled

(tune: "Bumping Up and Down in My Little Red Wagon")

Bumping up and down in my little blue sled Bumping up and down in my little blue sled Bumping up and down in my little blue sled Won't you be my darling?

Snow's coming down on my little blue sled Waving to my friends on my little blue sled

Dance Like Snowflakes

(tune: "Where is Thumbkin?")

Dance like snowflakes

Dance like snowflakes

In the air, in the air

Whirling, whirling, twirling

Whirling, whirling, twirling

To the ground, to the ground



Action Rhymes and Fingerplays

Open, Shut Them

Open, shut them

Open, shut them

Give a little clap, clap, clap

Open, shut them

Open, shut them

Put them in your lap, lap, lap

Creep them, crawl them, creep them, crawl them

Right up to your chin, chin, chin

Open wide, your little mouth - ahhhh

But do not let them in, in, in!

Five Little Snowmen

Five little snowmen all in a row (put up 5 fingers)

Each with a hat (pat your head)

And a big, red bow. (make a bow)

Out came the sun (make circle over head)

And it stayed all day. (lean to the left and right)

And one of those snowmen melted away! (put

one finger down)

Four little snowmen...

Three little snowmen...

Two little snowmen...

One little snowman...



Learning Continues at Home!



Phonological Awareness (hearing the smaller sounds within words)

Did you know that singing is one way to help children learn the sounds in language which will eventually help them learn to sound out words? Songs have a distinct note for each syllable so children hear the rhythm of language and hear words broken down into parts.

- Saroj Ghoting

Continue the Fun...

Snowflake Paintings

Help your child make a snowflake painting! Adhere masking tape to a piece of white paper in the shape of a snowflake. Let your child paint the paper to his/her heart's content. When all of the paint has dried, peel off the masking tape to reveal the snowflakes!



Tired of listening to the same kids' songs over and over?

Check out our great CD collection! This week's recommendations include:



J CD WEI We Don't Monkey Around



J CD COU

Hootenanny
in the Sky



J CD SCH

Songs for Kids

Like Us

What's Happening at Schlow?

World Stories Alive



Ages: 3-8



Experience stories, songs, and art in many languages with this fabulous storytime series.

This week's featured language: Spanish

Please visit schlowlibrary.org/children/events for more upcoming programs.